

How to book your Parent-Teacher Interview

 Login into your parent account at PowerSchool at https://vc.powerschool.com/public/home.html



2. Click the Application Launcher in the top right of the screen

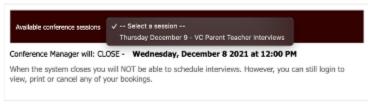


3. Click the SchoolSoft Conference Manager



4. Select the session Thursday December 9 – VC Parent Teacher Interviews

Welcome



5. A list of teachers will populate and will identify which student they teach. Parent use checks to select the teacher(s) they want to book an appointment with.

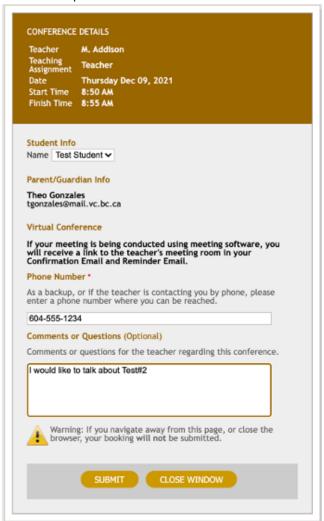


6. The schedule of the teachers are shown. Blocks that are booked are greyed out. Available blocks cand be clicked to complete the booking.

Choose an available time slot:

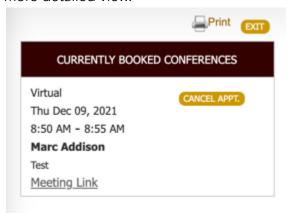
M. Addison Teacher	M. Balogh Teacher	T. Bernett Teacher	G. Brown Teacher	H. Budai Teacher
8:30	8:30	8:30	8:30	8:30
8:35	8:35	8:35	8:35	8:35
8:40	8:40	8:40	8:40	8:40
8:45	8:45	8:45	8:45	8:45
8:50	8:50	8:50	8:50	8:50
8:55	8:55	8:55	8:55	8:55
9:00	9:00	9:00	9:00	9:00
9:05	9:05	9:05	9:05	9:05
9:10	9:10	9:10	9:10	9:10
9:15	9:15	9:15	9:15	9:15
9:20	9:20	9:20	9:20	9:20
9:25	9:25	9:25	9:25	9:25
9:30	9:30	9:30	9:30	9:30
9:35	9:35	9:35	9:35	9:35
9:40	9:40	9:40	9:40	9:40
9:45	9:45	9:45	9:45	9:45
9:50	9:50	9:50	9:50	9:50
9:55	9:55	9:55	9:55	9:55
10:00	10:00	10:00	10:00	10:00
10:05	10:05	10:05	10:05	10:05
10:10	10:10	10:10	10:10	10:10

7. Parents complete the booking form. Parents must enter a phone number they can be contacted at in case technical issues arise. Parents can also post a comment/question for the teacher to view. And click submit when done.



8. Once an appointment is booked, it will show in the parent window at the top right of the screen. Parents can also click the MY CONFERENCES tab to get a slightly

more detailed view.



Parents on the day of the interview can also join the zoom meeting by clicking on the MEETING LINK.